45 cm, WINE CELLAR, 0FW Model BUILT-IN

INTEGRATED® SERIE







FEATURES

- Made in Italy.
- Aisi 304 stainless steel body.
- Stainless steel interior finish
- Antibacterial stainless steel interior.
- Provent ventilation system encourages uniform distribution of cold air in all fridge compartments by laterally circulation air.
- Equilance: dual movemenet patented hinge with self balancing movement ensures stability and resistance.
- Optiview: multi LED light array (top and side interior) provides brilliant illumination to the entire interior.
- Smart touch TFT display
- Acoustic and visual signals
- Total no frost 100% automatic system
- Isulated variavle speed compressors manteins precision temperature control with low vibration.
- Sabbath mode
- Front and rear adjustable feet up to 25 mm.
- Two indipendent climatic zone.
- Deep capacity within a standard depth is achieved by a side mounted evaporators, wich leaves grater interior space.
- Full range of models and configurations (45, 60, 75 and 90 cm). Can easily be combined and configured with other Fhiaba fridge, freezer, wine cellar models to fit your kitchen needs.
- Triple-pane, bronzed glass door guarantees maximun protection from harmful UV light rays.
- Soft close mechanisms on every oak wine rack.
- Humidity control

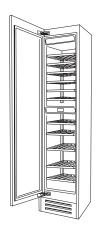
GENERAL PROPERTIES		
Reversible door	NO	
Equilance	YES	
SoftClosing Runner	NO NO	
Low vibration	YES	
Optieview (LED light spots)	YES	
Shelves	13	
Slide-out shelves	YES	
Type of shelves	WOOD	
Door Bins		
Fridge drawers type		
Fresco/LowTemp Drawers		
Bottom drawers		
Full Extension shelves 90° door opening	YES	
Full Extension drawers 90° door opening	NO	
Defrost Process	AUTOMATIC	
Ice maker with water filter	NO	
Door Open Alarms	YES	
Humidity control	YES	
Active carbon filter	YES	
Air filter control	NO	
Shopping Fridge	NO	
Shopping Freezer	NO NO	
Power Failure Function	YES	

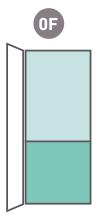
45 cm, WINE CELLAR, 0FW Model

BUILT-IN

INTEGRATED® SERIE

PRODUCT DETAIL









wine cellar

D = door

M = separate microclimates

Filaba

	CAPACITY	
	Volume Compartment 1 (L)	229
	Volume Compartment 2 (L)	
	Volume Compartment 3 (L)	
_	Total Net Volume (L)	229
	Total Gross Volume (L)	239
	Compartment 1 / Upper wine cellar capacity (bottles)	32
	Compartment 2 / Lower wine cellar capacity (bottles)	20
	Compartment 3 / Bottom wine cellar capacity (bottles)	_

TECHNICAL DETAILS	
Absorbed power (W)	
Total absorbed current (A)	0.7
Voltage (V)	220-240V
Frequency (Hz)	50-60 Hz
Power Cord Length (mm)	2
Plug Type	Schuko 16A
Climatic class	SN/T
Noise level (dB)	41
Refrigerant (gas)	R600a
Water connection / female attachment	

G
169
2050
25
449
615
2064
450
650
128
148
2
from 4 to 18
from 4 to 18
NO
NO

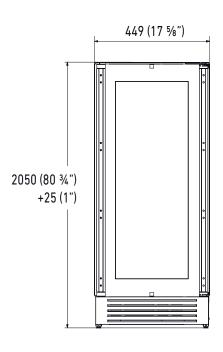
45 cm, WINE CELLAR, 0FW Model

BUILT-IN

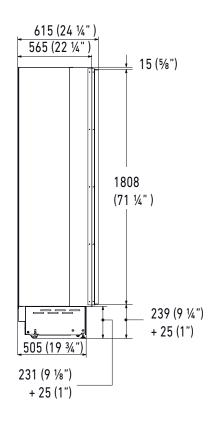
INTEGRATED® SERIE

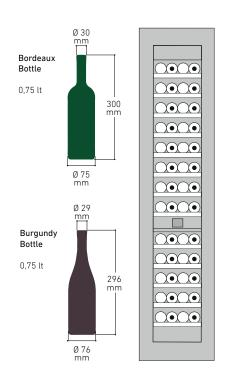
PRODUCT SPECIFICATIONS AND DIMENSIONS





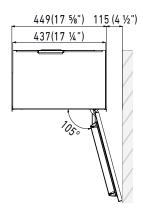
SIDE VIEW



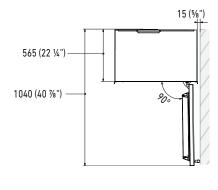


Fhaha

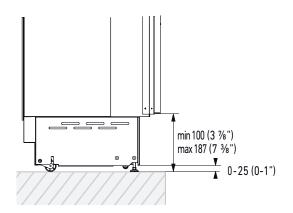
TOP VIEW, HINGE 105°



TOP VIEW, HINGE 90°



PLINTH SIZE





For installation specifications, please consult with Fhiaba. For optimum installation, we recommend using the actual product as the best guide.



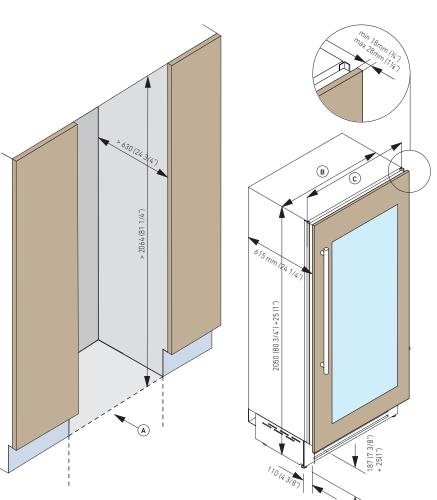
Based on the adjustment of the feet and the height of the panel from the floor, the customer defines the perforated plinth to be installed on the equipment.

45 cm, WINE CELLAR, 0FW Model BUILT-IN

DOILI-IIV

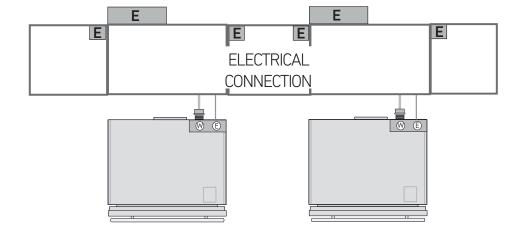
INTEGRATED® SERIE

NICHE SPECIFICATIONS AND DIMENSIONS



TECHNICAL DATA	
Niche Width A (mm)	450
Unit Width B (mm)	437
Unit Width with lateral frames C (mm)	449

Electrical and Water connection



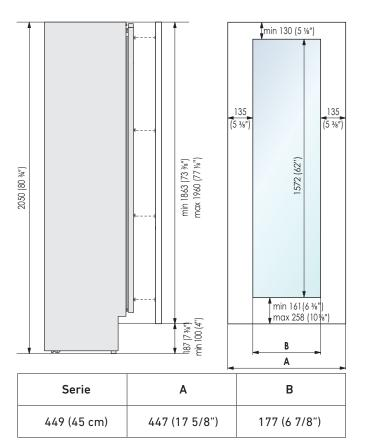


45 cm, WINE CELLAR, 0FW Model

BUILT-IN

INTEGRATED® SERIE

CUSTOM PANELS INFORMATION





Integrated Panel Recommendations

Panels with thickness ranging between 18 mm and 28 mm.
Door panels with weight max of 34 kg and drawer panels with weight max of kg. Provide installation of decorative panels during installation of the unit.



For installation specifications, please consult with Fhiaba. For optimum installation, we recommend using the actual product as the best guide.

Fhaba

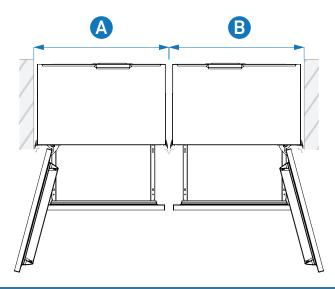
45 cm, WINE CELLAR, 0FW Model BUILT-IN

INTEGRATED® SERIE

INSTALLATION INFORMATION



Niche dimensions for combined installation



			Α		
	unit size	45	60	75	90
	45	90 cm	105 cm	120 cm	135 cm
В	60	105 cm	120 cm	135 cm	150 cm
	75	120 cm	135 cm	150 cm	165 cm
	90	135 cm	150 cm	165 cm	180 cm

ACCESSORIES

- Stainless steel sides panels
- Glass door
- Joining kit
- Stainless steel tubolar handless 30mm
- Stainless steel tubolar handless 18mm
- Stainless steel panels
- Stainless steel portal for freestanding
- Extra lenght anti-tipping kit
- Anticondensation kit
- Cleaning kit
- Active carbon filter
- FLD Fhiaba Link Device
- Front ventilation kit

- 90° Door stop
- Push / pull opening
- Wine kit
- Cheese drawer
- Set of knives
- Bottle trap
- Sigar drawer
- Beverage drawer
- Beverage shelf
- Beverage removable shelf



For installation specifications, please consult with Fhiaba. For optimum installation, we recommend using the actual product as the best guide.

